SOLVING VECTOR OPTIMIZATION PROBLEMS USING OPTIMIZATION TOOLBOX

J.Čabala, J.Jadlovský

Department of Cybernetics and Artificial Intelligence, Faculty of Electrical Engineering and Informatics, Technical University of Košice, Slovak Republic

Abstract

This paper aims to introduce functionality and application using of complex application designed to solve vector optimization problems with two objective functions. Application VOPTIM was created in MATLAB with its unique, simple and intuitive user interface. It is using various vector optimization methods to solve tasks of this field. For its mathematical basis, guaranteeing objectivity and reliability of calculations, results of vector optimization can be applicable in production, economy, shipping etc.

1 Optimization introduction

Optimization can be considered as choosing the best option from wide spectrum of alternatives. In our everyday life we are trying to make our work done spending as little time or as little energy as possible. Optimization methods are used to solve this problem most frequently, mostly because of their mathematical basis, which guarantees objectivity and accuracy of optimization process.

Optimization methods are used in many different areas. In economical sphere there is a main goal of maximizing profit or minimizing costs; in travelling it is reducing cost and time of travel. Other example is customer in the shop who is trying to maximize his satisfaction, but in the same time he wants to spend minimum money to do so. Publications dealing with optimization problems and its solving are [1] and [6].

Optimization process offers tools for choosing the best solution of particular problem. In order to make this choice responsively and wisely, it is necessary to create mathematical model (represents mathematic description of real system) which precisely describes the situation. There is also need to find the solution for specific optimization problem using proper algorithm and verify and analyze this solution.

Optimization problems can be divided into many different groups. Choosing the best optimization method is affected by form of objective function as well as by number of objective functions.

Application VOPTIM was created in MATLAB, using its Optimization Toolbox, to solve vector optimization tasks. It is complex application designed to solve vector optimization problems with two objective functions, one of which has to have linear form, other one might have quadratic as well as linear form. Some possibilities of solving these problems can be found in [1] or [5], but there was no complex application able to solve vector optimization tasks.

VOPTIM was designed to provide users with simple and intuitive interface for solving specific portfolio of optimization problems. Functionality of this application is displayed by solving 2 model vector optimization problems:

- production optimization problem,
- optimal investment strategy problem.

2 VOPTIM application for solving vector optimization tasks

Application VOPTIM was designed in MATLAB in order to deal with vector optimization tasks. General optimization problem can be defined as minimization (maximization) of objective function

$$f = \{x_1, x_2, \dots, x_n\} \tag{1}$$

with respecting all constrains

$$g_i = \{x_1, x_2, ..., x_n\},$$
 for $i = 1, 2, ..., n$
 $x_i > 0,$ for $j = 1, 2, ..., n.$ (2)

Vector optimization is taking place, when we have to consider more than one objective function in finding result of optimization process. It is dealing with ways of optimizing the problem with multiple goals. It is used when it is necessary to accept more than one factor in finding the ideal solution of optimization task.

This type of optimization was created for solving planning and organizing problems in manufacturing process. Nowadays it is used in many different areas (f.e.in dynamic management systems).[1]

2.1 VOPTIM application description

Application VOPTIM is able to solve vector optimization problems with two objective functions. One of them must have linear form, second may be either quadratic or also linear. All constrains have to be defined by linear equalities or inequalities. VOPTIM has its unique user interface created in guide MATLAB tool. It is used to simple and intuitive entering inputs as well as to watching and analyzing computational process outputs. Built-in functions of MATLAB Optimization Toolbox (linprog, quadprog) were used to solve partial linear or quadratic optimization problems. Also script for solving specific vector optimization problems was created as main product of this application. [2],[7].

Functionality of VOPTIM applications is described using 2 model vector optimization problems. First one is production optimization problem defined by 2 linear objective functions, other one is dealing with ideal investment strategy, where one linear and one quadratic objective function are taking place.

Application VOPTIM is able to solve two types of vector optimization (VO) tasks:

- VO problem with 2 objective functions, both of them have linear form
- VO problem with 2 objective functions, one of them has linear form and one has quadratic form

First menu after opening the application provides user with choosing a type of vector optimization problem he wants to solve.

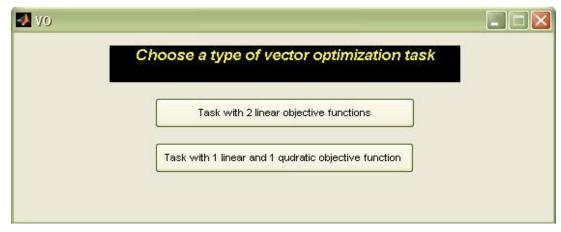


Figure 1: VOPTIM application start menu

After choosing type of vector optimization task, main window is displayed. In this window user is putting in input parameters, choosing method of vector optimization. After computational process he is able to watch and analyze results.

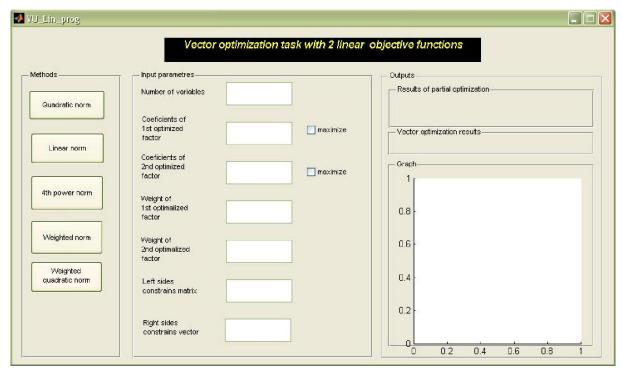


Figure 2: Main window of VO task with 2 linear objective functions

Main Window has 3 panels:

- Methods panel panel used for choosing method of vector optimization,
- Input parameters panel panel for putting in input parameters,
- Outputs panel panel used for displaying outputs.[2]

2.1.1 Methods panel

This panel contains buttons of 5 methods used for solving vector optimization tasks. All methods have same input parameters, weighted methods are using also weights in computational process. VO methods used in this application are:

Quadratic norm

The most common criterion used in this norm is minimal sum of quadratic variance of objective functions $J_{\alpha}(x)$ for random $x \in \{X\}$ from objective function $J_{\alpha}(x_{\alpha})$ for vector of ideal values of chosen criteria $x_{\alpha} = (x_{1\alpha}, x_{2\alpha}, ..., x_{n\alpha}), \ \alpha = 1, 2, ..., k$; Values of this norm are usually divided by optimal value. Reason for this is non-dimensional solution value. Calculation formula then looks like:

$$R(x) = \sum_{\alpha=1}^{k} \frac{(J_{\alpha}(x) - J_{\alpha}(x_{\alpha}))^{2}}{J_{\alpha}(x_{\alpha})^{2}}$$

$$opt R(x) = \min_{x \in \{X\}} \sum_{\alpha=1}^{k} \frac{(J_{\alpha}(x) - J_{\alpha}(x_{\alpha}))^{2}}{J_{\alpha}(x_{\alpha})^{2}}.$$
(3)

Linear norm

It represents minimal sum of linear variance of objective functions $(J_{\alpha}(x))$ from optimal values of objective functions $J_{\alpha}(x_{\alpha})$. Optimal value of functions R(x) can be calculated using formulas:

$$R(x) = \left| \sum_{\alpha=1}^{k} \left(J_{\alpha}(x) - J_{\alpha}(x_{\alpha}) \right) \right|,$$

$$opt R(x) = \min_{x \in \{X\}} \left(\sum_{\alpha=1}^{k} (J_{\alpha}(x) - J_{\alpha}(x_{\alpha})) \right). \tag{4}$$

Generalized norm

Objective functions of this norm is

$$R_{L}(x) = \sum_{\alpha=1}^{k} \left\{ \left(\left(J_{\alpha}(x) - J_{\alpha}(x_{\alpha}) \right)^{L} \right\}^{\frac{1}{L}}; L \ge 1.$$
 (5)

For L=1 this functions corresponds to linear norm, for L=2 it corresponds quadratic norm and for $L=\infty$ it is

$$R_{\infty}(x) = \max_{\beta} \{ (\boldsymbol{J}_{\alpha}(x) - \boldsymbol{J}_{\alpha}(x_{\alpha}); = 1, 2, \dots, n \}.$$
 (6)

In this application generalized norm is represented by 4th power norm, for L = 4.

Weighted norms

In these norms function R(x) is represented by formula

$$R(x) = \sum_{\alpha=1}^{k} \lambda_{\alpha} * (J_{\alpha}(x) - J_{\alpha}(x_{\alpha}).$$
(7)

Optimal solution is always represented by minimum value of function R(x), because this norm is using variation from ideal values.

$$opt R(x) = \min_{x \in \{X\}} \left(\sum_{\alpha=1}^{k} \lambda_{\alpha} * (J_{\alpha} - J_{\alpha}(x_{\alpha})) \right).$$
 (8)

It is also possible to use quadratic variant of this formula (weighted quadratic norm). [1]

2.1.2 Input parameters panel

This panel is used for inputting all parameters necessary for start of computational process. There are strict rules for format of all input parameters. When there are some incorrectly written outputs, computational process can't start and user is informed, which parameter was not properly entered.

2.1.3 Outputs panel

After finishing computational process, all results are displayed in outputs panel. It has three parts, one of which contains outputs of partial optimization for all objective functions. Second one is displaying results of vector optimization and the last part of this panel is graph showing values of all variables for partial optimizations, as well as for vector optimization.

2.2 Algorithm solving vector optimization tasks

For simple and intuitive vector optimization tasks solving, algorithm using **linprog** and **quadprog** functions for dealing with partial optimization problems was created. Main scheme of processes created to solve specific vector optimization task is displayed in Figure 3.

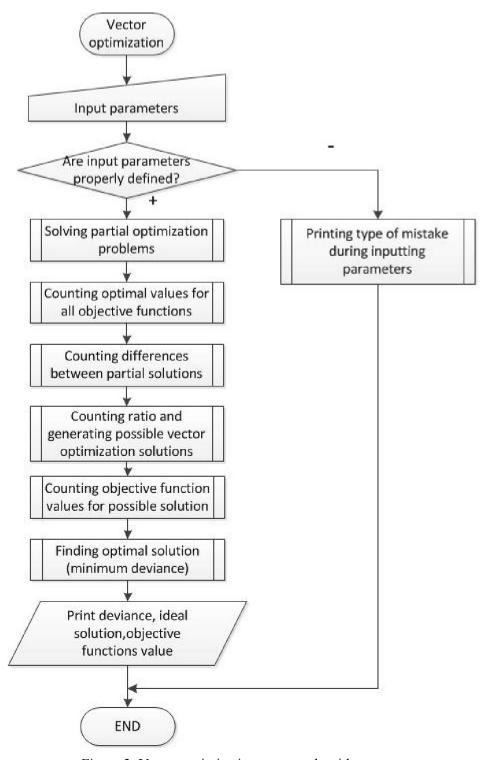


Figure 3: Vector optimization process algorithm

3 VOPTIM usage for solving production optimization problem

Model vector optimization problems are solved in this part of paper. Firstly, production optimization problem described by 2 linear objective functions is taking place. Other one is investors problem dealing with choosing ideal investment strategy. Objectives of this problem are described by one linear and one quadratic objective function.

3.1 Product optimization problem

Company is specialized on making 2 types of tools: hammers and screwdrivers. It uses two types of material for creating these tools: wood for handles and iron for effective part of tools. For one hammer, 80 units of iron and 60 units of wood is needed. For one screwdriver it is 30 iron units and 40

wood units. Company disposes with 2400 units of iron and same amount of wood units. Profit from one hammer is 3ϵ , from one screwdriver it is 4ϵ . Processing one hammer is saving 30 minutes, while processing one screwdriver is saving only 15 minutes. How many hammer and how many screwdrivers should company produce to maximize profit, as well as to maximize amount of saved time?

Problem Solving

Firstly it is necessary to make notation for this vector optimization tasks. This task has 2 objective functions (maximizing profit and amount of saved time), 2 variables (number of produced hammers and screwdrivers), and some linear constrains (amount of iron and wood owned by company). This vector optimization tasks could be defined as optimizing objective functions

$$f_1(x_1, x_2) = 3x_1 + 4x_2 \rightarrow \max$$

 $f_2(x_1, x_2) = 30x_1 + 15x_2 \rightarrow \max$

with respecting constrains

$$80x_1 + 30x_2 \le 2400$$
$$60x_1 + 40x_2 \le 2400$$
$$x_1, x_2 \le 0.$$

For finding ideal solution of partial linear programming problems, **linprog** function of MATLAB Optimization Toolbox is used. Linear programming is part of mathematical programming dealing with finding optimal solutions of optimization tasks, usually consisting of two parts:

- main goal represented by maximizing or minimizing objective function $(min\ or\ max\ (f^Tx))$
 - constrains linear equalities or inequalities.

Both of these parts are described by linear functions with multiple variables. Generally the linear programming problem can be described with following mathematical model:

$$z = c_1 x_1 + c_2 x_2 + \dots + c_n x_n \to opt(min, max)$$
(9)

with respecting constrains

$$a_{11}x_1 + a_{12}x_2 + \dots + a_{1n}x_n > = < b_1,$$

$$a_{21}x_1 + a_{22}x_2 + \dots + a_{2n}x_n > = < b_2,$$

$$\dots \dots$$

$$a_{n1}x_1 + a_{n2}x_2 + \dots + a_{nn}x_n > = < b_n.$$
(10)

in which c is vertical vector of objective function coefficients, x is vertical vector of task variables, A is matrix describing left sides of constrains a b is vertical vector describing right sides of constrains. [4].

In Table 1 are displayed results of partial linear optimization problems.

Table 1: RESULTS OF PARTIAL OPTIMIZATION PROBLEMS SOLVING

	NUMBER OF HAMMERS	NUMBER OF SCREWDRIVERS
Optimization for profit	0	60
Optimization for time saving	17	34

For solving this problem in VOPTIM application there is a need to insert input parameters correctly. After correct input and choosing vector optimization method computational process is taking place. Its results are displayed on Figure 4.

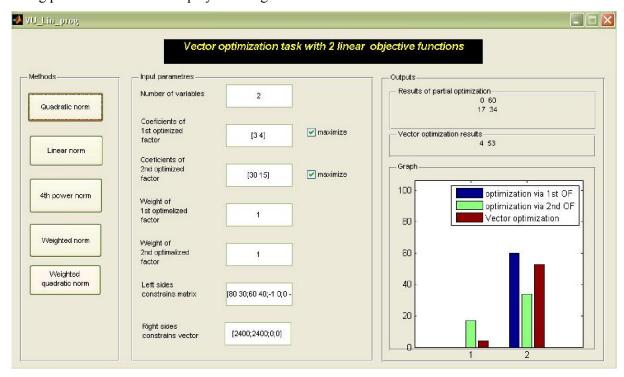


Figure 4: Solution of vector optimization task with VOPTIM application

It is also possible for user to compare results of various vector optimization methods. Results of this comparison are summed up in Table 2.

USED METHOD NUMBER OF HAMMERS NUMBER OF SCREWDRIVERS Quadratic norm 4 53 17 34 Linear norm 4th power norm 13 40 Weighted norm(0,4;0,6)17 34 Weighted norm(0,6;0,4)17 34 Weighted quadratic norm(0,4;0,6) 17 34 Weighted quadratic norm(0,6;0,4)0 60

Table 2: COMPARISON OF VARIOUS VECTOR OPTIMIZATION METHODS

As it is obvious from Table 1, vector optimization results depend on used method. Choosing the method mainly depends on type of problem.

3.2 Ideal investment strategy problem

Investor was given some capital from the lender and he is deciding about the best investment of the funds. He can divide whole capital into three commodities. Investor has economical knowledge of Markowitz model (closely described in [8] and [9]) and his extension for safe investment. At the basis of these knowledge investor defines main conditions of his strategy:

Investor expects minimum profit of 10%. He assumes 10% profitability from investment to 1st commodity, 5% profitability from investment to 2nd commodity a 16% profitability from investment to 3rd commodity. Investor also knows variance σ_i^2 of i^{th} commodity and covariance coefficients σ_{ij} i^{th} and j^{th} commodity. Values of these coefficients are: $\sigma_1^2 = 0.2$; $\sigma_2^2 = 0.03$; $\sigma_3^2 = 0.18$; $\sigma_{12} = 0.05$; $\sigma_{13} = 0.02$; $\sigma_{23} = 0.03$. Investor's goal is to minimize the riskiness of his investment. This can be reached by minimizing the variance of commodity portfolio. It is defined by formula $Var_p = x_1^2\sigma_1^2 + x_2^2\sigma_2^2 + x_3^2\sigma_3^2 + 2x_1x_2\sigma_{12} + 2x_1x_3\sigma_{13} + 2x_2x_3\sigma_{23}$.

Lender expects refunding of investment by monthly payments. He monthly claims 8% from capital invested to 1^{st} commodity, 10% from capital invested to 2^{nd} commodity and 7% from capital invested to 3^{rd} commodity. Investor also doesn't want to invest more than 60% of given capital to one commodity.

What is the ideal investment strategy for investor in order to minimize the riskiness of investment and also minimize monthly payment to the lender?

Problem Solving

Solution for this problem is to find ideal values of vector x by optimizing objective functions

$$0.2 x_1^2 + 0.08 x_2^2 + 0.18 x_3^2 + 0.1x_1x_2 + 0.04x_1x_3 + 0.06x_2x_3 \rightarrow min$$

 $0.08x_1 + 0.1x_2 + 0.07x_3 \rightarrow min$

with respecting constrains

$$0.1x_1 + 0.05x_2 + 0.16x_3 \ge 0.1$$
;
 $x_1 + x_2 + x_3 = 1$;
 $0 \le x_1, x_2, x_3 \le 0.6$.

First step is find optimal solutions of objective functions separately, so just for

$$0.08x_1 + 0.1x_2 + 0.07x_3 \rightarrow min$$

and

$$0.2 x_1^2 + 0.08 x_2^2 + 0.18 x_3^2 + 0.1x_1x_2 + 0.04x_1x_3 + 0.06x_2x_3 \rightarrow min.$$

For finding optimal solution of quadratic optimization problem is used quadprog MATLAB function. Quadprog function in MATLAB is used for solving quadratic programming tasks, generally described (in matrix notation) as:

$$\min_{x} \quad (\frac{1}{2}x^{T}Hx + f^{T}x) \tag{11}$$

respecting constrains

$$A * x \le b,$$

$$Aeq * x = beq,$$

$$lb \le x \le ub,$$
(12)

where H is matrix of coefficients representing quadratic term, f is vector of coefficients representing linear term, Aeq and beq are coefficients used in equalities constrains, A and b coefficients used in inequalities constrains, and lb and ub are lower and upper boundaries of searched variables.

Result of this optimization is displayed in Table 3. From the results we can claim, that in optimizing for monthly payment investor will invest most of his funds to 3rd commodity and he won't invest any of funds to 2nd one. On the other hand, in minimizing riskiness ratio, most of funds will be invested to 2nd commodity, and the smallest part will be invested to 1st one.

Table 3: SEPARATE OBJECTIVE FUNCTIONS OPTIMIZATION

	x ₁	x ₂	x ₃
optimization for monthly payment	40%	0%	60%
optimization for riskiness ratio	19,447%	43,938%	36,615%

Another step is calculation of ideal values for both objective functions. This calculation is done by inserting ideal values counted before into objective functions.

User interface used to solve this vector optimization problem is displayed in Figure 5.

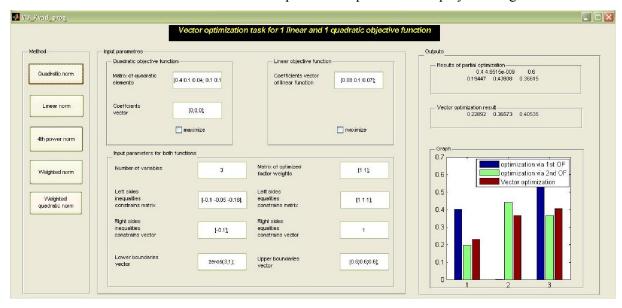


Figure 5: VOPTIM application interface used for solving ideal investment strategy problem

Table 4 displays comparison of vector optimization results using various vector optimization methods, specifically linear norm, 4^{th} power norm, and weighted quadratic norm for different importance of objective functions were used (1^{st} value of importance is for optimization of monthly payment, 2^{nd} one is for optimization of riskiness ratio).

Table 4: IDEAL DISTRIBUTION VALUES USING OTHER NORMS OF VECTOR OPTIMIZATION

	\mathbf{x}_1	X ₂	X ₃
optimization - monthly payment	40%	0%	60%
optimization - riskiness ratio	19,447%	43,938%	36,615%
VO - quadratic norm	22,892%	36,573%	40,535%
VO - linear norm	19,447%	43,938%	36,615%
VO - 4th power norm	22,373%	37,681%	39,945%
VO - weighted quadratic norm (0,4; 0,6)	19,447%	43,938%	36,615%
VO - weighted quadratic norm (0,6; 0,4)	26,206%	29,489%	44,305%
VO - weighted quadratic norm (0,7; 0,3)	37,315%	5,740%	56,945%

4 Conclusion

Vector optimization is practical way to solve multiple-objective tasks. It can be used in many different fields, mainly because of its mathematical basis. Especially when there are too many objectives, which have to be considered, it is easier to delegate decision and optimization process to mathematical software. VOPTIM vector optimization tool provides users with possibility of solving vector optimization tasks with linear or quadratic objective functions with linear constrains. This fact enables user to solve various vector optimization tasks using this application.

VOPTIM application can be used in educational process in Technical University in Košice as there are many subject dealing with optimization problems in many different application areas, from process optimization to economical optimization problems.

Acknowledgement

This contribution is the result of the Vega project implementation – Dynamic Hybrid Architectures of the Multi-agent Network Control Systems(No.1/0286/11), supported by the Scientific Grant Agency of Slovak Republic – 40%, and of the KEGA project implementation – CyberLabTrainSystem – Demonstrator and Trainer of Information-Control Systems (No. 021TUKE-4/2012) – 30%, and of the Research and Development Operational Program for project: University Science Park Technicom for innovative applications with knowledge technology support, (ITMS code 26220220182), co-financed by the ERDF – 30%.

References

- [1] HRUBINA, Kamil JADLOVSKÁ Anna HREHOVÁ Stella: Algorithms of optimization methods with using programming systems. Vol.1 . Prešov Košice, 2005.393 pages. ISBN 80-88941-31-8.
- [2] ČABALA, Ján (Supervisor: doc. Ing. Anna Jadlovská, PhD.): Solving economical problems by methods of multiple-criteria decision-making and vector optimization: Diploma thesis. Košice: KKUI FEI TUKE. 2014. 89 pages.
- [3] Matlab documentation, Available on internet: http://www.mathworks.com/help/optim/ug/linprog.html
- [4] BEREŽNÝ, Štefan KRAVECOVÁ, Daniela: Linear programming. Vol.1. Košice: KMTI FEI TU, 2012. 108 s.- ISBN 978-80-553-0910-1.4
- [5] JIŘÍČKOVÁ, Viera: Chosen methods of quadratic programming: Diploma thesis. Brno: ÚMaS PF. 2011. 78 pages.
- [6] ROSINOVÁ, Danica DÚBRAVSKÁ Mária: Optimization. Vol.1, Bratislava: STU, 2008. 190 pages. ISBN: 8022727952.
- [7] ČABALA, Ján JADLOVSKÁ, Anna: Solving Economical Problems by Vector Optimization Methods. In: Electrical Engineering and Informatics V: Proceedings of the Faculty of Electrical Engineering and Informatics of the Technical University of Košice, 2014, pages 535 541. Available on internet: :< http://eei.fei.tuke.sk/data/EEI V.pdf>
- [8] PEJCHAL, Lukáš: Defining optimal weights of funds portfolio: Diploma thesis. Brno: ÚMaS PF. 2011. 73 pages.
- [9] INUIGUCHI, Masahiro TANINO Tetsuzo: Portfolio selection under independent possibilistic information. Fuzzy Sets and Systems, 2000, pages 83-92. Available on internet:http://www.geocities.ws/smhurtado/2000-115-1-83-92.pdf

Ing. Ján Čabala
Department of Cybernetics and Artificial Intelligence
Faculty of Electrical Engineering and Informatics
Technical University of Košice
Letná 9, 04200 Košice, Slovak Republic
e-mail: jan.cabala@tuke.sk

doc. Ing. Ján Jadlovský, CSc.
Department of Cybernetics and Artificial Intelligence
Faculty of Electrical Engineering and Informatics
Technical University of Košice
Letná 9, 04200 Košice, Slovak Republic
e-mail: jan.jadlovsky@tuke.sk